

**Journal of the International Dragonfly Fund** 

1 2

Martin Schorr

Wolfgang Schneider (10. August 1953 - 17. September 2019)

3-20

Natalia von Ellenrieder, Rosser W. Garrison & Giovanni M. Ramón C. Odonata collected in Napo province, Ecuador, in January of 2020

published: 27.04.2020

150 ISSN 1435-3393

The International Dragonfly Fund (IDF) is a scientific society founded in 1996 for the improvement of odonatological knowledge and the protection of species. Internet: http://www.dragonflyfund.org/

This series intends to publish studies promoted by IDF and to facilitate cost-efficient and rapid dissemination of odonatological data.

Editorial Work: Martin Schorr, Milen Marinov, Rory A. Dow

Layout: Martin Schorr IDF-home page: Holger Hunger

Printing: Colour Connection GmbH, Frankfurt

Impressum: Publisher: International Dragonfly Fund e.V., Schulstr. 7B,

54314 Zerf, Germany. E-mail: oestlap@online.de

Responsible editor: Martin Schorr

Cover picture: Argia schneideri, Loreto Province, Ecuador

Photographer: Jim Johnson



Wolfgang Schneider, Azoren, 2008. Photo: Friedhelm Krupp.

## Wolfgang Schneider (10. August 1953 – 17. September 2019)

In einem Leben hat man nicht viele Freunde. Wolfgang war ein Freund über fast drei Jahrzehnte. Nicht im Wochenrhythmus präsent, aber übers Jahr verteilt, und wenn man seinen Rat benötigte.

Und es gibt auch nicht viele Menschen, deren Telefonanrufe immer ohne Konflikte enden. Wolfgang Schneider war jemand, dessen Anruf man mit Freude entgegennehmen konnte. "Schneider, störe ich?" Nein Wolfgang, du hast nie gestört. Ich habe immer noch seine Stimme im Ohr, obwohl der letzte Anruf schon viele Monate zurückliegt, und dazwischen auch seine Urnenbeisetzung im Ruhewald in Steimel. Ich konnte mit Wolfgang ausgiebig über Libellen reden, aber auch über so viele andere Themen. Wolfgang war ein Quell der Information und Inspiration weit über die Libellen hinaus. Er war Ratgeber.

Auf ihn konnte ich mich immer verlassen, IDF ebenso. Wenn es im Verein knirschte war er vermittelnd tätig, wenn auch nicht immer erfolgreich. Aber das lag dann an den anderen, nicht an seinem Bemühen, auszugleichen und Lösungen zu finden.

Wolfaana	Schneider

Wie oft hat er die Mitgliederversammlungen des IDF - erst in Darmstadt im Hessischen Landesmuseum und später in Frankfurt im Senckenbergmuseum, auch in seinem Haus in Woldert - ausgerichtet. Es waren für die Anwesenden immer zwar kurze, aber intensive Auseinandersetzungen mit den Aufgaben, Erfolgen und Misserfolgen des IDF, und immer moderiert von Wolfgang. Bis auf eine Sitzung, äußerst konfliktgeladen in Darmstadt, waren die Treffen friedlich, kooperativ und von Freundschaft getragen.

Der Gesundheitszustand von Wolfgang gab immer Anlass zur Sorge, aber irgendwie ist es immer gut gegangen. Bis auf den Sepember 2019, als alles anders war.

Ja Wolfgang, Du warst einer von den Guten. Und ich verstehe nicht, warum man immer das Gefühl hat, dass die Guten zuerst gehen müssen.

Martin

# Odonata collected in Napo province, Ecuador, in January of 2020

Natalia von Ellenrieder<sup>1</sup>, Rosser W. Garrison<sup>2</sup> & Giovanni M. Ramón C.<sup>3</sup>

<sup>1</sup> Plant Pest Diagnostic Center, California Department of Food and Agriculture 3294 Meadowview Road, Sacramento, CA 95832-1488, U.S.A.

E-mail: natalia.ellenrieder@gmail.com

<sup>2</sup> Plant Pest Diagnostic Center, California Department of Food and Agriculture 3294 Meadowview Road, Sacramento, CA 95832-1488, U.S.A.

E-mail: argiavivida@gmail.com

<sup>3</sup> Giovanni M. Ramón C.

Instituto de Zoología Terrestre, Colegio de Ciencias Biológicas y Ambientales (COCIBA), Universidad San Francisco de Quito

E-mail: gramonc@usfq.edu.ec

## **Abstract**

A ten-day collecting trip to Napo province was conducted between January 13 and 23, 2020, visiting localities where W. C. Macintyre originally collected Argia schneideri Garrison & von Ellenrieder, 2017 between 1935 and 1942, with the intention of documenting its life habits and obtaining photographs in life. A total of 65 odonate species in 36 genera were collected, including four new records for Napo province, but the target species was not found. A list of species recorded and color scans of species that have so far not been photographed are included. Color photographs and notes on the habitat of Argia schneideri are made available through the courtesy of colleagues who found it elsewhere, and its current known distribution is discussed.

**Key words**: Dragonflies and damselflies, new provincial records, *Argia schneideri*, Macintyre, color scans

### Introduction

The odonate fauna of Ecuador is relatively well known compared to that of other Neotropical countries, and a comprehensive account of its knowledge was recently provided by Mauffray & Tennessen (2019). However, numerous new species are still being described from this country, in some cases based on specimens collected many decades ago. One such example is that of Argia schneideri Garrison & von Ellenrieder, 2017, described based on specimens collected by William Clarke Macintyre back in the years 1935 through 1942 (Garrison & von Ellenrieder 2017). This species was named in honor of the German odonatologist Dr. Wolfgang Schneider; his unfortunate recent passing (Dumont 2019) prompted the desire to further honor him by

rediscovering this species and documenting its habits and life colors, and a trip to Napo, the Ecuadorian province where its type locality and majority of its past records are concentrated, was planned.

#### Methods

Our visit took place January 13-23, 2020, with a total of seven days of collecting; two days were spent acquiring permits and travelling to and from the field and two days with no collecting due to rain. Photographing and sampling of odonates with entomological aerial nets was carried out in various localities along trails, streams, and ponds, under collecting permit DNB-CB-2018-0106. Specimens will be deposited at the entomological collection (ZSFQ) of the Universidad San Francisco de Quito (USFQ).

The localities visited (Figure 1), all located in Napo Province, Ecuador, included some of the localities where as far as we could pin-point *Argia schneideri* was originally collected by Macintyre, including its type locality.

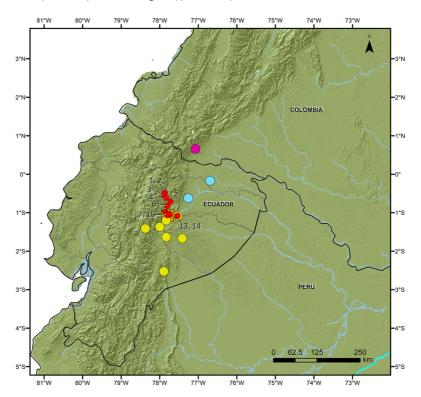


Figure 1: Map showing localities visited (numbered red circles) and known *Argia* schneideri Garrison & von Ellenrieder localities from: W. C. Macintyre 80 years ago = yellow circles, and type locality = partially hidden orange square; Bota Sierra et al. 2018 = purple circle; Mauffray & Tennesen 2019 = blue circles.

#### Locations

In the following list, localities visited that were likely in the vicinity of Argia schneideri's Macintyre collecting sites are indicated with one asterisk; Argia schneideri's type locality with two:

- Small stream 4.9 km S of Baeza (0.47440 S, 77.87056 W, 1,836 m), 15.i.2020, R.W. Garrison & N. von Ellenrieder leg.
- 2. Small stream 5 km S of Baeza (0.47613 S, 77.87202 W, 1,856 m), 15.i.2020, R.W. Garrison & N. von Ellenrieder leg., permit DNB-CB-2018-0106 (Figure 2).
- 3. Stream S of Bermejo (0.52757 S, 77.88284 W, 1,870 m), 15.i.2020, R.W. Garrison & N. von Ellenrieder leg.
- 4. Rocky stream on dirt road to Reserva Antisana (0.60906 S, 77.84534 W, 2,090 m), 15.i.2020, R.W. Garrison & N. von Ellenrieder leg. (Figure 3).
- 5. Marshy area by route E20 E of Cascada de Hollín (0.70746 S, 77.71980 W, 1,128 m), 16.i.2020, R.W. Garrison & N. von Ellenrieder leg.
- Rocky stream at Comunidad 9 de Junio near Cotundo on dirt road to Huasquila Amazon Lodge (0.82165 S, 77.80452 W, 837 m), 16.i.2020, 22.i.2020, R.W. Garrison & N. von Ellenrieder leg.
- 7\*. Ishpinga-yacu, rocky stream and forest patch N of Muyuna (0.97391 S, 77.85323 W, 541 m), 17.i.2020, R.W. Garrison & N. von Ellenrieder leg. (Figure 4).
- 8. Pond and small vegetated tributary stream to Río Lupi at El Establo de Tomás Lodge (0.97629 S, 77.85888 W, 559 m), 17.i.2020, R.W. Garrison & N. von Ellenrieder leg. (Figure 5).
- 9\*. Cushillo-yacu, gravel and sand bed stream W of road Tena to Pano (1.02068 S, 77.83684 W, 532 m), 18.i.2020, R.W. Garrison & N. von Ellenrieder leg. (Figure 6).
- Small roadside pond near Cushi-yacu stream (1.01631 S, 77.83884 W, 535 m), 18.i.2020, R.W. Garrison & N. von Ellenrieder leg.
- 11\*\*. Rushing deep stream amidst agricultural fields near Las Palmas, on Río Anzu (1.0667 S, 77.8 W, 448 m), 19.i.2020. Vicinity of type locality of *Argia schneideri*. No odonates seen.
- 12\*. Small tributary to Jatun Yacu, volcanic rock and silt bottomed stream (1.04419 S, 77.81238 W, 452 m), with mining and muddy waters, 19.i.2020, 22.i.2020, R.W. Garrison & N. von Ellenrieder leg. (Figure 7).
- 13\*. Pond and rocky stream at Parador Grand Selva (1.09301 S, 77.55695 W, 371 m), 21.i.2020, R.W. Garrison & N. von Ellenrieder leg. (Figure 8).
- 14\*. Small gravel and sand stream tributary to Río Arajuno opposite Puerto Barantilla (1.07681 S, 77.53618 W, 349 m), 21.i.2020, R.W. Garrison & N. von Ellenrieder leg.
- 15. Río Sindy 2, small muddy stream (1.04668 S, 77.74225 W, 427 m), 21.i.2020, R.W. Garrison & N. von Ellenrieder leg.
- 16. Small rocky rivulet an associated pond 3.5 km SW of Puerto Napo (1.059167 S, 77.81583 W, 454 m), 22.i.2020, R.W. Garrison & N. von Ellenrieder leg.



Figure 2: Rosser Garrison at small stream 5 km S of Baeza, habitat of Ormenophlebia imperatrix McLachlan and Teinopodagrion croizati De Marmels.



Figure 3: Rocky stream on dirt road to Reserva Antisana, where Mesamphiagrion dunklei von Ellenrieder & Garrison and M. ecuatoriale von Ellenrieder & Garrison coexist.



Figure 4: Forest patch by Ishpinga-yacu stream, prime habitat for Metaleptobasis spp. and Palaemnema clementia Selys.



Figure 5: Pond near Río Lupi at El Establo de Tomás Lodge.



Figure 6: Cushillo-yacu, gravel and sand bed stream W of road Tena to Pano.




Figure 7: Small tributary to Jatun Yacu, volcanic rock and silt bottomed stream.



Classification follows Dijkstra et al. (2013). Within each suborder, families and species are listed alphabetically. Numbers immediately following a species name (e. g.: 1, 2) refer to numbered localities listed above.

Figure 8: Rocky stream at Parador Grand Selva.

#### **Results**

Unfortunately, we did not find Argia schneideri at any locality visited presenting what appeared to be appropriate habitats for it. Kenneth Tennessen and Jim Johnson (pers.



comm.) collected this species in Loreto and Shushufindi Provinces, Ecuador, at small slow streams in the forest, with limited sun exposure but with some openings in the tree canopy so that sunlight was partial along the stream. Photographs of a live specimen (Figure 9) kindly made available by Jim

Figure 9: Argia schneideri Garrison & von Ellenrieder. Live male photographed in hand by Jim Johnson in Loreto Province, Ecuador.

Johnson show its live color pattern as well as the very characteristic long forcipate cerci of the male.

A total of 65 odonate species in 36 genera were found, including four new records for Napo Province:

## Zygoptera

## Calopterygidae

Hetaerina occisa Hagen in Selys, 1853

12. A single male was seen at a rocky stream.

Hetaerina sanguinea Selys, 1853

**6-9**, **12-16**. This was the most widespread and abundant species during the trip, encountered at all streams visited at elevations under 1,000 m a.s.l.

Mnesarete devillei (Selys, 1880)

9, 12, 14. Males were frequent along gravel and sandy streams.

Mnesarete hauxwelli (Selys, 1869)

6 (Figure 10). A single male was found at a rocky stream.




Figure 10: Mnesarete hauxwelli (Selys). Color scan of male from rocky stream at Comunidad 9 de Junio near Cotundo. Scale bar 10 mm.

Ormenophlebia imperatrix (McLachlan, 1878)

**2**. Both males and females were perching along vegetation overhanging secluded and steep portions of the banks of a narrow mountain creek.

## Coenagrionidae

Acanthagrion cuyabae Calvert, 1909

**13**, **16**. This species was relatively abundant when present, and as other species in this genus, found at lentic habitats.

Acanthagrion floridense Fraser, 1946

8, 10, 13, 16. Most commonly encountered species from this genus at the ponds visited.

Acanthagrion obsoletum (Förster, 1914)

8, 15, 16. Relatively abundant when present.

Acanthagrion yungarum Ris, 1918

10. Found only at one small marshy pond.

Argia adamsi Calvert, 1902

12, 16. Found at two small rocky streams.

Argia infrequentula Fraser, 1946

8, 9, 14. Present at three small gravel and sand bottomed streams.

Araia limitata Navás, 1924

7, 12. Encountered at two rocky streams.

Argia medullaris Hagen in Selys, 1865

1-4. Found at two rocky streams in the higher elevation areas visited.

Argia pulla Hagen in Selys, 1865

7. Found only at a medium size open rocky stream.

Argia selysi Garrison & von Ellenrieder, 2018

8, 15. Found at two very small vegetated streams.

Drepanoneura tennesseni von Ellenrieder & Garrison, 2008

13. Only present at the shaded margin of a medium sized rocky stream.

Enallagma novaehispaniae Calvert, 1907

**15.** Found perching on marginal vegetation of a small stream.

Mesamphiagrion dunklei von Ellenrieder & Garrison, 2008

**4.** Encountered at a medium size rocky stream above 1000 m. a.sl., perching and flying along sunny banks on rocks and vegetation.

Mesamphiagrion ecuatoriale von Ellenrieder & Garrison, 2008

**2, 4** (Figures 11, 12). Slightly larger species coexisting with *M. dunklei* and found also at a smaller higher elevation stream.

Metaleptobasis knopfi Tennessen, 2012

7. A single male was collected together with M. mauffrayi.

Metaleptobasis mauffrayi Daigle, 2000

**7**. Several specimens were found at a forest patch flying amidst the forest undergrowth.




Figure 11: Mesamphiagrion ecuatoriale von Ellenrieder & Garrison. Color scan of male from rocky stream on dirt road to Reserva Antisana. Scale bar 10 mm.




Figure 12: Mesamphiagrion ecuatoriale von Ellenrieder & Garrison. Color scan of female from rocky stream on dirt road to Reserva Antisana. Scale bar 10 mm.

Oxyagrion tennesseni Mauffray, 1999

2, 4. Frequent along higher elevation streams.

Protoneura woytkowskii Gloyd, 1939

16. Encountered at a single small vegetated stream.




Figure 13: *Telebasis carota* Kennedy. Color scan of male from pond near Río Lupi at El Establo de Tomás Lodge. Scale bar 10 mm.

Telebasis carota Kennedy, 1936

**8**, **16** (Figure 13). Pond dweller found at two of the four ponds visited.




Figure 14: Telebasis griffinii (Martin). Color scan of male from pond near Río Lupi at El Establo de Tomás Lodge. Scale bar 10 mm.

Telebasis flammeola Kennedy, 1936

10, 13. Found at the other two visited ponds.

Telebasis griffinii (Martin, 1896)

8 (Figure 14). A single male was seen.

Telebasis rubricauda Bick & Bick, 1995

**13**. This colorful species was found flying rapidly along the sunny vegetated margins of an artificial pond near the forest. **New record for Napo Province**.

#### Dicteriadidae

Heliocharis amazona Selys, 1853

13. A pair in copula was seen at a medium rocky stream, perching on sunbathed vegetation.

#### Lestidae

Lestes apollinaris Navás, 1934

**4**. A single female was found at a marshy side pool on a higher elevation stream.

Lestes jerrelli Tennessen, 1997

10. Recorded at a lower elevation marshy pond.

## Megapodagrionidae

Heteragrion aequatoriale Selys, 1886

6. Only one male found at a shaded small rocky stream.

Heteragrion bariai De Marmels, 1989

13. A single specimen encountered at a shaded medium rocky stream.

Heteragrion bickorum Daigle, 2005

7, 9, 12, 13, 16 (Figure 15). A very common species along lower elevation forest streams.

Teinopodagrion croizati De Marmels, 2002

2, 4. Found perching on marginal vegetation and rocks at higher elevation streams.

## Platystictidae

Palaemnema clementia Selys, 1886

**7** (Figure 16). Several males and females perching and flying on the undergrowth of a forest patch near a rocky stream.

## Polythoridae

Cora inca Selys, 1873

2 (Figure 16). One female perching on vegetation at a small rocky stream.



Figure 15: Male of Heteragrion bickorum Daigle, the most ubiquitous species of this genus in Ecuadorian forests.



Figure 16: Male of *Palaemnema clementia* Selys at a forest patch by Ishpinga-yacu stream.

## **Anisoptera**

### **Aeshnidae**

Coryphaeshna amazonica De Marmels, 1989

10. Males of this species were patrolling a small roadside pond. New record for Napo Province.

## Gomphidae

Aphylla dentata Selys, 1859

**13** (Figure 17). A single male was collected patrolling an artificial pond near the forest. **New record for Napo Province**.




Figure 17: Aphylla dentata Selys. Color scan of male from pond at Parador Grand Selva. Scale bar 10 mm.

#### Libellulidae

Brechmorhoga praecox (Hagen, 1861)

7, 14. Flying swiftly close to the water surface at two streams.

Cannaphila vibex (Hagen, 1861)

3. A single specimen perching by a small forest stream.

Dasythemis esmeralda Ris, 1910

6, 13. Found in the vegetation nearby two streams.

Dythemis nigra Martin, 1897

6, 8, 14, 16. Perching in the sun at ponds and stream pools.

Erythrodiplax basalis (Kirby, 1897)

**4, 7, 8, 13.** Only species found at both higher and lower elevation habitats during this trip, at ponds and marshy areas near streams.

Erythrodiplax castanea (Burmeister, 1839)

6, 12, 14. Found perching on sunny areas by stream pools.

Erythrodiplax fusca (Rambur, 1842)

8, 10, 13. Flying around ponds marginal marshy vegetation.

Erythrodiplax ines Ris, 1911

2-4. Seen only at marshy areas of higher elevation streams.

Erythrodiplax melanorubra Borror, 1942

**5**. A single specimen found at a marshy roadside area.

Erythrodiplax tenuis Borror, 1942

8, 10. Several specimens flying and perching on vegetation along ponds margins.



Figure 18: Micrathyria occipita Westfall. Color scan of male from pond at Parador Grand Selva. Scale bar 10 mm.

Macrothemis hahneli Ris, 1913

3. A single male seen at a small exposed creek.

Macrothemis hemichlora (Burmeister, 1839)

12, 14-16. Found flying along several small forest streams.

Micrathyria atra (Martin, 1897)

10, 16. Some males seen perching near small ponds.

Micrathyria catenata Calvert, 1909

8, 10, 13. Recorded flying and perching on marginal vegetation at ponds.

Micrathyria occipita Westfall, 1992

**8**, **13**, **16** (Figure 18). Recorded together with M. catenata flying and perching on marginal vegetation at ponds.

Micrathyria pseudeximia Westfall, 1992

16. Only seen at one of the ponds visited.

Nephepeltia leonardina Rácenis, 1953

**8**, **13**, **16**. Flying and perching together with the species of *Micrathyria* recorded at ponds.

Oligoclada pachystigma Karsch, 1890

**13**. Common perching on marginal vegetation of an artificial pond. **New record for Napo Province**.

Orthemis cultriformis Calvert, 1899

13, 14. Perching near a pond and marshy area of a stream.

Perithemis mooma Kirby, 1889

13, 16. Found at two ponds perching on emergent vegetation.

Perithemis parzefalli Hoffmann, 1991

8, 16. Found at two ponds perching on emergent vegetation.

Sympetrum ailvum (Selys, 1884)

4. Only seen at a marshy area near a higher elevation stream.

Tauriphila argo (Hagen, 1869)

13. A single specimen collected at a pond.

Tramea binotata (Rambur, 1842)

10, 13. Found flying near and over ponds.

Uracis fastigiata (Burmeister, 1839)

7, 10. Perching on the forest undergrowth.

Uracis imbuta (Burmeister, 1839)

**6-9.** The more ubiquitous of the two *Uracis* species found; perching on the forest undergrowth.

Zenithoptera lanei Santos, 1941

**8**, **10**. Encountered at two of the ponds visited, perching on vegetation along its margins.

### Discussion

We believe that the extension of habitats suitable for Argia schneideri in Napo Province has been reduced since its original findings due to habitat alternation for human expansion and agriculture (Kalamandeen et al. 2018). Other odonate species that Macintyre collected in Napo about 80 years ago have also not been found ever since in this province. These include Argia fraudatricula Förster, 1914, Argia ko-kama Calvert, 1909, Argia nigrior Calvert, 1909, Teinopodagrion curtum (Selys, 1886), Stenocora percornuta Kennedy, 1940, Anomisma abnorme McLachlan, 1877, Triacanthagyna ditzleri Williamson, 1923 and Progomphus pijpersi Belle, 1966, as far as we are aware based on the subset of Macintyre's specimens that we identified in the past or which was included in publications. With the exemption of Anomisma abnorme and Triacanthagyna ditzleri, both of which are phytothelmatic, all these species are also inhabitants of forest streams, and it is well known that pristine streams house an array of more vulnerable, often localized odonate species, which show strong responses to habitat change such as thinning of forest and increased erosion (Corbet 1999; Kalkman et al. 2008; Paulson 2004).

Even though A. schneideri was not found in recent years in Napo Province, it is possible that this species still occurs along small forested creeks of difficult access or located in protected areas along the Ecuadorian eastern Andean foothills which are yet to be explored. After its description was published (Garrison & von Ellenrieder 2017) A. schneideri was found in Putumayo Department, Colombia (Bota-Sierra et al. 2018) and in Loreto Province, Ecuador (Mauffray & Tennessen 2019), its currently known geographic distribution being therefore more extensive than thought at the time of its description (Fig. 1). Its coloration and habitat are reminiscent of those of Argia yungensis Garrison & von Ellenrieder, 2007, which is also a mostly dark species with black eyes inhabiting small shaded creeks in the forest, where males can be found perching at isolated sunlit patches on the vegetation (Garrison & von Ellenrieder 2007). We consider that A. schneideri represents the ecological equivalent of A. yungensis, which extends farther south along the eastern slopes of the Andean cloud forest, from Peru to northwestern Argentina.

## Acknowledgements

We thank IDF for providing funds that made this trip possible. Our thanks to Jim Johnson for allowing the inclusion of his pictures of live *Argia schneideri* in hand collected at Loreto province, and to him and Ken Tennessen for sharing information about its habitat. We are grateful to the Ministerio del Ambiente from Ecuador and to the Dirección Provincial de Napo del Ministerio del Ambiente for issuing research and mobilization permits.

#### References

- Bota-Sierra, C., A. Corso, O. Janni, J. Sandoval-H. and M. Vigano, 2018. Seventeen new dragonfly records from Colombia and the confirmation of the synonymy of *Philogenia monotis* and *P. tinalandia* (Insecta: Odonata). International Journal of Odonatology 18(2): 115-127. DOI: 10.1080/13887890.2018.1462262
- Corbet, P. S., 1999. Dragonflies Behavior and ecology of Odonata. Comstock Publishing Associates, Cornell University Press xxxii + 829 pp.
- Dijkstra, K.-D. B., G. Bechly, S. M. Bybee, R. A. Dow, H. J. Dumont, G. Fleck, R. W. Garrison, M. Hämäläinen, V. J. Kalkman, H. Karube, M. L. May, A. G. Orr, D. R. Paulson, A. C. Rehn, G. Theischinger, J. W. H. Trueman, J. Van Tol, N. von Ellenrieder & J. Ware. 2013. The classification and diversity of dragonflies and damselflies (Odonata), pp. 36-45. In: Zhang, Z.-Q. (Ed.) Animal Biodiversity: An Outline of Higher-level Classification and Survey of Taxonomic Richness (Addenda 2013). Zootaxa 3703(1): 1-82. http://dx.doi.org/10.11646/zootaxa.3703.1.9
- Dumont, H. J., 2019. In memoriam Wolfgang Schneider (1953-2019). Odonatologica 48(3/4): 167-174.
- Garrison, R. W. & N. von Ellenrieder, 2007 The true Argia difficilis Selys, 1865, with the description of Argia yungensis sp. nov. (Odonata: Coenagrionidae). Transactions of the American Entomological Society 133(1+2): 189-204.
- Garrison, R. W. & N. von Ellenrieder, 2017. New species of the damselfly genus Argia from Mexico, Central America and Ecuador with an emphasis on Costa Rica (Insecta: Odonata: Coenagrionidae). Zootaxa 4235 (1): 1-93. http://dx.doi.org/10.11646/zootaxa.4235.1.1
- Kalamandeen, M., E. Gloor, E. Mitchard, D. Quincey, G. Ziv, D. Spracklen, B. Spracklen, M. Adami, L. E. O. C. Aragão and D. Galbraith, 2018. Pervasive Rise of Small-scale Deforestation in Amazonia. Scientific Reports 8: 1600. https://doi.org/10.1038/s41598-018-19358-2
- Kalkman, V. J., V. Clausnitzer, K.-D. Dijkstra, A. G. Orr, D. R. Paulson and J. van Tol, 2008. Global diversity of dragonflies (Odonata) in freshwater. Hydrobiologia 595: 351-363. https://doi.org/10.1007/s10750-007-9029-x.
- Mauffray, W. F. & K. J. Tennessen, 2019. A Catalogue and Historical Study of the Odonata of Ecuador. Zootaxa 4628 (1): 1-265. https://doi.org/10.11646/zootaxa.4628.1.1
- Paulson, D. R., 2004. Critical species of Odonata in the Neotropics. In: Clausnitzer & Jödicke (eds.), Guardians of the watershed. Global status of dragonflies: critical species, threat and conservation. Special issue: IUCN Regional Reports. International Journal of Odonatology 7(2): 163-188.

#### INSTRUCTION TO AUTHORS

International Dragonfly Report is a journal of the International Dragonfly Fund (IDF). It is referred to as the journal in the remainder of these instructions. Transfer of copyright to IDF is considered to have taken place implicitly once a paper has been published in the journal.

The journal publishes original papers only. By original is meant papers that: a) have not been published elsewhere before, and b) the scientific results of the paper have not been published in their entirety under a different title and/or with different wording elsewhere. The republishing of any part of a paper published in the journal must be negotiated with the Editorial Board and can only proceed after mutual agreement.

Papers reporting studies financially supported by the IDF will be reviewed with priority, however, authors working with Odonata from the focal area (as defined on the back page of the front cover) are encouraged to submit their manuscripts even if they have not received any funds from IDF.

Manuscripts submitted to the journal should preferably be in English; alternatively German or French will also be accepted. Every manuscript should be checked by a native speaker of the language in which it is written; if it is not possible for the authors to arrange this, they must inform the Editorial Board on submission of the paper. Authors are encouraged, if possible, to include a version of the abstract in the primary language of the country in which their study was made.

Authors can choose the best way for them to submit their manuscripts between these options: a) via e-mail to the publisher, or b) on a CD, DVD or any other IBM-compatible device. Manuscripts should be prepared in Microsoft Word for Windows.

While preparing the manuscript authors should consider that, although the journal gives some freedom in the style and arrangements of the sections, the editors would like to see the following clearly defined sections: Title (with authors names, physical and e-mail addresses), Abstract, Introduction, Material & Methods, Results, Discussion, Acknowledgments and References. This is a widely used scheme by scientists that everyone should be familiar with. No further instructions are given here, but every author should check the style of the journal.

Authors are advised to avoid any formatting of the text. The manuscripts will be stylised according to the font type and size adopted by the journal. However, check for: a) all species names must be given in italic, b) the authority and year of publication are required on the first appearance of a species name in the text, but not thereafter, and c) citations and reference list must be arranged following the format below.

Reference cited in the text should read as follows: Tillyard (1924), (Tillyard 1924), Swezey & Williams (1942).

The reference list should be prepared according to the following standard:

Swezey, O. & F. Williams, 1942. Dragonflies of Guam. Bernice P. Bishop Museum Bulletin 172: 3-6.

Tillyard, R., 1924. The dragonflies (Order Odonata) of Fiji, with special reference to a collection made by Mr. H.W. Simmonds, F.E.S., on the Island of Viti Levu. Transactions of the Entomological Society London 1923 III-IV: 305-346.

Citations of internet sources should include the date of access.

The manuscript should end with a list of captions to the figures and tables. The latter should be submitted separately from the text preferably as graphics made using one of the Microsoft Office products or as a high resolution picture saved as a .jpg .tif or .ps file. Pictures should be at least 11 cm wide and with a minimum 300 dpi resolution, better 360 dpi. Line drawings and graphics could have 1200 dpi for better details. If you compose many pictures to one figure, please submit the original files as well. Please leave some space in the upper left corner of each picture, to insert a letter (a, b, c...) later. Hand-made drawings should be scanned and submitted electronically. Printed figures sent by the post could be damaged, in which case authors will be asked to resubmit them.

Manuscripts not arranged according to these instructions may also be accepted, but in that case their publication will be delayed until the journal's standards are achieved.

